

## BIG WHIE NOVELTIES

22






N NUMINOS®   LIGHTING SYSTEM	04 - 15
NUMINOS®	08 - 08
NUMINOS® MOVE	09 - 09
NUMINOS® GIMBLE	10 - 11
NUMINOS® XL	12 - 13
NUMINOS® ZOOM	14 - 15
INDOOR	18 - 39
WORKLIGHT	18 - 21
ONE LINEAR	22 - 23
ONE DOUBLE	24 - 24
ONE 60	25 - 25
PARA CONE GL	26 - 29
SIGHT TRACK	30 - 31
PANEL TRACK	32 - 33
BATTEN	34 - 35
MILANDOS	36 - 37
HORN	38 - 38
KARPO GOOSE	39 - 39
OUTDOOR	42 - 55
COTECON	42 - 00
ESKINA FRAME	42 - 43
GRAFIT	44 - 45
QUADRULO	46 - 47
SITRA	48 - 49
BOOKAT	50 - 51
FLOODI	52 - 53
SMALL PLOT	54 - 54
DASAR® FLAT	55 - 55
ROCCI	55 - 55
A+ ACCESSORIES	56 - 57
FENDA	56 - 56
ENOLA	57 - 57

NUMINOS® | LIGHTING SYSTEM

04





#### The perfect lighting solution for every context

# NUMINOS® ONE DOWNLIGHT & SPOTLIGHT SYSTEM – A THOUSAND POSSIBILITIES.

THE FREELY CONFIGURABLE LIGHTING SYSTEM THAT CASTS A GOOD LIGHT ON EVERY SETTING.

No two projects are the same, but many projects demand a uniform lighting and design concept. NUMINOS® is a perfectly coordinated lighting system that harmonizes function, design and technology – for planners and doers, for every need and for maximum variety with minimum effort.



06



## REACH YOUR GOAL SYSTEMATICALLY.

With the NUMINOS® online configurator.

#### With our configurator, it's that easy:

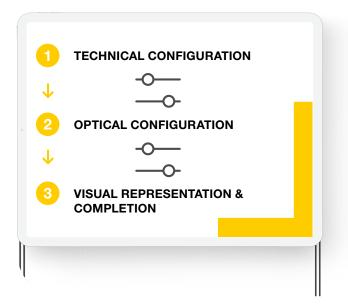
The first question to answer is: downlight or spotlight? You can then choose between preconfigured and additionally customizable application scenarios or free configuration.

If you are still unsure about the selection of attributes, don't worry: we offer suitable explanations for each selected configuration.

You can find the NUMINOS® configurator here:

www.numinos.SLV.com

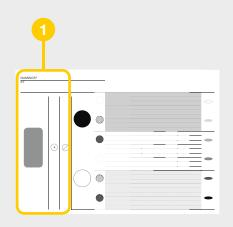
Just three steps to reach your goal:

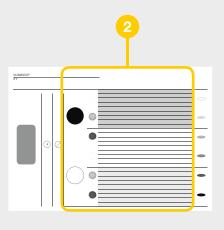


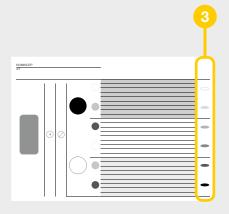


## REACH YOUR GOAL HERE AND NOW.

Configure your lighting with the BIG WHITE®.







#### STEP 1

SPOTLIGHT OR DOWNLIGHT?

Choose the most suitable light type for your needs. The diameter (downlights) or housing size (spotlights) are coupled with the total wattage.

#### STEP 2

TECHNICAL CONFIGURATION & SELECTION OF DETAILS

Column by column, you can select optical and technical attributes such as housing color or decorative colors, the color temperature, half beam angle and more.

#### STEP 3

**PRODUCT** 

Get a visual impression of your fully configured light and order it right away using the relevant item number.

STILL UNSURE ABOUT SOMETHING?





Scan me to watch a video that shows how easy it is to configure NUMINOS® lights.

NUMINOS® | LIGHTING SYSTEM †SLV

#### **NUMINOS®**

The NUMINOS® lighting system now offers even more possibilities for all kinds of project. And even if they are smaller, the lights remain at the cutting edge of lighting technology: with their low power consumption of 7 watts, the rigid downlights in size XS are especially suitable for narrow spaces in which the light cone needs to shine directly downwards.



#### NEW VARIANT INSIDE



#### **NUMINOS® XS**

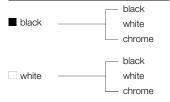
80

Material: aluminum/polycarbonate (PC)

620-750lm | 2700-4000K 200mA

Power consumption: 7W Available sizes: XS, S, M, L, XL

#### Options

































Low voltage plug; driver not included; leaf springs are included with the product and can be exchanged



#### **NUMINOS® MOVE**

The swiveling and rotating version of the NUMINOS® downlights can also set new standards in terms of system performance: the new XS and S sizes are ideal for drawing attention to specifically illuminated objects in small spaces.



#### **NEW VARIANT**



#### **NUMINOS® MOVE**

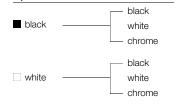
DL

Material: aluminum/polycarbonate (PC)

Available sizes: XS, S, M, L, XL

All technical details can be found on pages 38-47 of the BIG WHITE® 22 catalog.

#### **Options**













































































Low voltage plug; driver not included












You can find suitable drivers, diffusers and reducer rings for the NUMINOS® downlights on pages 58-61 of the BIG WHITE® 22 catalogue.








One downlight and spotlight system - a thousand possibilities. You can find all versions of the NUMINOS® DL and NUMINOS® MOVE DL on pages 28 - 47 of the BIG WHITE® 22 catalogue.

NUMINOS® | LIGHTING SYSTEM

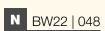
10



#### **NUMINOS® GIMBLE**

Anyone who needs more freedom of movement can put together their own suitable project partner with the new NUMINOS® GIMBLE. Thanks to the possibility of 355° rotation and 60° swiveling, this modern downlight offers even greater scope for accentuating objects in a targeted way – with different half beam angles, power classes and colors and, of course, freely selectable decorative rings.







#### **NUMINOS® GIMBLE**

DL

Material: aluminum/polycarbonate (PC)

Available sizes: XS, S, M, L, XL

All technical details can be found on **pages 48-57** of the **BIG WHITE® 22** catalogue.





You can find suitable drivers, diffusers and reducer rings for the NUMINOS® downlights on pages 58-61 of the BIG WHITE® 22

catalogue.



#### TIME FOR A CHANGE. TIME FOR AN UPDATE.

When dismantling your outdated recessed ceiling light, do you often find a larger ceiling cut-out than required? **SLV offers the perfect solution to this problem – our new reducer rings.** The reducer ring completely covers the larger ceiling cut-out while at the same time providing perfect support for your new, compact recessed ceiling light.

#### Neat, time-saving, straightforward.

And perfectly coordinated with the NUMINOS® downlight and spotlight system.

Read more on page 61 of the BIG WHITE® 22 catalogue.



#### **NUMINOS® XL**

Experience design and function in harmony: the new NUMINOS® XL performance class spotlights simply offer more. Whether as a swiveling spot or rigid ceiling spot, as a pendant light or a flexibly adjustable spotlight for 3-phase track systems, with their total wattage of 36 watts and high luminous flux levels, the extra-large versions are especially impressive for extensive spaces and longer lighting distances.



#### **NEW VARIANT**



#### **NUMINOS® XL**

Material: aluminum/polycarbonate (PC)

2980-3800lm | 2700-4000K 220-240V ~50/60Hz | 900mA

Total wattage: 36W Dimmable: C, Dali Sizes: S, M, L, XL

















black white













#### **NUMINOS® XL**

3 PHASES

Material: aluminum/polycarbonate (PC)

2980-3800lm | 2700-4000K 220-240V ~50/60Hz | 900mA Total wattage: 36W

Dimmable: C, Dali Sizes: S, M, L, XL





















black white



#### N BW22 | 086

#### NEW VARIANT INSIDE



#### **NUMINOS® XL**

CL

Material: aluminum/polycarbonate (PC)

2980-3800lm | 2700-4000K 220-240V ~50/60Hz | 900mA Total wattage: 36W Dimmable: C, Dali Sizes: S, M, L, XL





#### **Options**























#### **NEW VARIANT**



#### **NUMINOS® XL**

CL

Material: aluminum/polycarbonate (PC)

2980-3800lm | 2700-4000K 220-240V ~50/60Hz | 900mA Total wattage: 36W Dimmable: C, Dali Sizes: S, M, L, XL

#### **Options**

black

white





























All decorative rings for these NUMINOS® models are also available in white





One downlight and spotlight system - a thousand possibilities. You can find all versions of our NUMINOS® system on pages 62 - 95 of the BIG WHITE® 22 catalogue.



NUMINOS® | LIGHTING SYSTEM



680-1900lm | 2700-4000K 220-240V ~50/60Hz | 500mA

Total wattage: 20W Dimmable: C, Dali














black white



One downlight and spotlight system - a thousand possibilities. You can find all versions of our NUMINOS® system on pages 70-71 of the BIG WHITE® 22 catalogue.





### INDOOR

18 **INDOOR** 

**BW22 | 101** 

NEW INSIDE

**WORKLIGHT** 

Material: aluminum

Total wattage: 79W

Product dimensions:

Europlug

**Options** 

black

white





†SLV INDOOR





20





#### **WORKLIGHT**

PD, DALI

Material: aluminum

Up: 2000lm | 4000K | CRI80 Down: 3000lm | 4000K | CRI80 200-240V ~50/60Hz | 1500mA

Total wattage: 57W

Product dimensions: L: 120 cm, W: 26 cm, H: 3 cm

Options	Prod. no.
black	1005395
white	1005396




























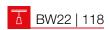


22 **INDOOR** 

#### SLV

#### **ONE LINEAR**

Our modern all-rounder will impress you across the board. Another new feature is the brass-colored look, which makes the pendant light, which is available in two lengths and for 3-phase track systems, even more attractive. In addition, the two ONE LINEAR size versions are characterized by their DALI-dimmable light, which reproduces color in a particularly natural way and allows for adjustment of the light color via CCT switch (2700/3000K).



















#### **ONE LINEAR 140**

BW22 | 118

PD, PHASE, UP/DOWN Material: aluminum/steel

Up: 830/860lm | 2700/3000K | CRI90 Down: 980/1015lm | 2700/3000K | CRI90 220-240V ~50/60Hz | 900mA

Total wattage: 35W

Product dimensions: L: 140 cm, W: 1.6 cm, H: 4.2 cm





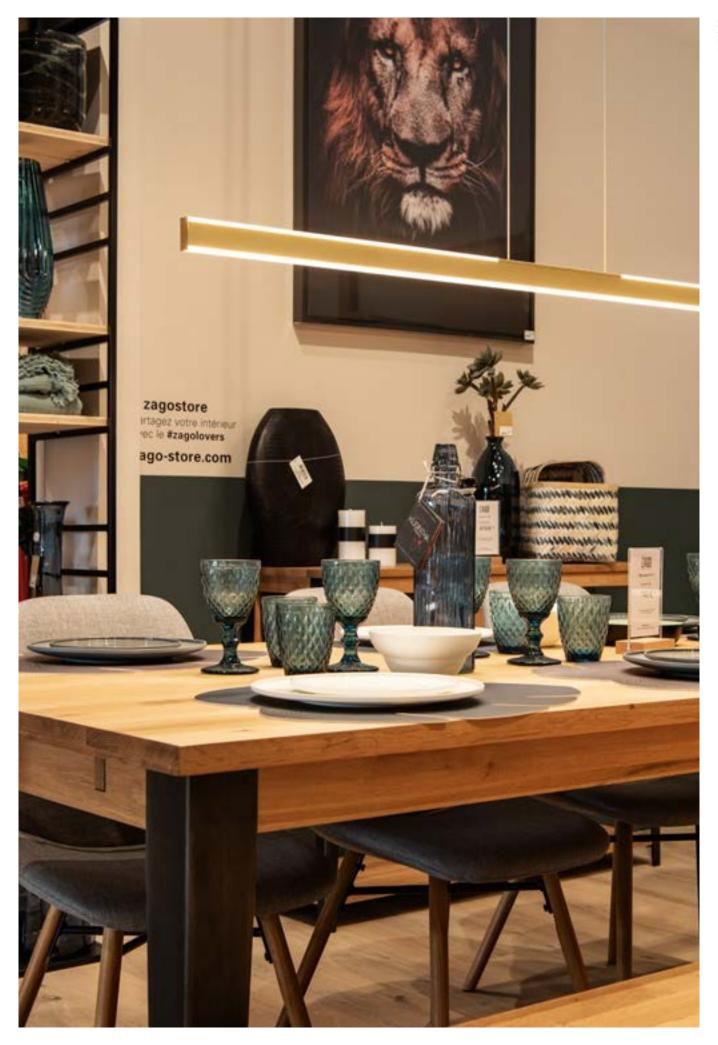













<sup>†</sup>SLV INDOOR

#### **ONE DOUBLE**

24

Twice as stylish and now also in brass: the ONE DOUBLE adds a special extra touch to any setting with its modern, circular design. This pendant light is characterized by its upward and downward radiating light, which is also DALI-dimmable.











#### **ONE DOUBLE**

PD, PHASE, UP/DOWN Material: aluminum/steel

Up: 615/635lm | 2700/3000K | CRI90 Down: 615/635lm | 2700/3000K | CRI90 220-240V ~50/60Hz | 900mA

Total wattage: 35W

Product dimensions: diameter: 80 cm, W: 4.5 cm, L: 150 cm

Options	Prod. no.
black	1004765
white	1004766
brass	1005178

















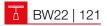




#### **ONE 60**

With its classic look, the ONE 60 luminaire enhances any room. The DALI-dimmable light creates an atmospheric setting. What's more, it also shines with the same high-quality lighting properties as its family members and is additionally available in a brass-colored version.





#### NEW VARIANT INSIDE





#### **ONE 60**

PD, PHASE, UP/DOWN Material: aluminum/steel

Up: 410/415lm | 2700/3000K | CRI90 Down: 410/415lm | 2700/3000K | CRI90

220-240V ~50/60Hz | 600mA

Total wattage: 24W

Product dimensions: diameter: 60 cm, W: 4.5 cm, L: 150 cm

Options	Prod. no.
black	1004759
white	1004760
brass	1005177













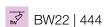


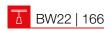
#### PARA CONE GL

When conically shaped glass creates an atmospheric lighting setting, it can only be the new PARA CONE GL. This decorative light also offers a high degree of flexibility - the GU10 socket makes it easy to replace LED bulbs. The light is available as a pendant light, 3-phase and single-phase version.











#### PARA CONE GL

PD, GU10

Material: aluminum/glass

Product dimensions: diameter: 13.5 cm, H: 15 cm







ptions	Prod. no.
black	1006159
white	1006160





28 INDOOR STATE OF THE PROPERTY OF THE PROPERT







220-240V ~50/60Hz

Product dimensions: diameter: 13.5 cm, H: 25 cm

Options	Prod. no.
black	1006157
white	1006158



PARA CONE is also available with a 15 cm diameter.



220-240V ~50/60Hz

Product dimensions: diameter: 13.5 cm, H: 22 cm

Options	Prod. no.	
black	1006155	
white	1006156	
		_
<u>~~~</u> }     <del> </del> −		١









30 INDOOR <sup>†</sup>SLV













#### **SIGHT TRACK**

3-PHASE, DALI Material: aluminum/acrylic

3000/3000lm | 3000/4000K | CRI90 220–240V ~50/60Hz | 700mA

Total wattage: 39W Dimmable: Dali Product dimensions:

L: 114 cm, W: 4.5 cm, H: 12 cm
































114

#### SIGHT TRACK

3-PHASE

Material: aluminum/acrylic

3000/3000lm | 3000/4000K | CRI 90 220-240V ~50/60Hz | 700mA

Total wattage: 37W Product dimensions:

L: 114 cm, W: 4.5 cm, H: 12 cm

Options	Prod. no.
black	1005400
white	1005401
grey	1005402













#### **SIGHT TRACK**

SIGHT TRACK is made for 3-phase track systems. With its DALI dimmability and high color rendering index, this light – made of aluminum and acrylic – ensures a professional appearance wherever it is used and can also be flexibly positioned. A new feature is the CCT SWITCH, which can be used to select the light color between 3000 and 4000 Kelvin.

#### PANEL TRACK

Square, round and available for the single-phase track: in addition to their high color rendering index, flat PANEL TRACK lights now also stand out due to their ability to rotate and swivel. The aluminum frame is fitted with an acrylic glass cover that ensures homogenous and glare-free illumination.



#### **PANEL TRACK**

SINGLE-PHASE, SQUARE Material: polycarbonate (PC)/steel

1800lm | 3000K | CRI90 220-240V ~50/60Hz | 450mA

Total wattage: 18W

Product dimensions: L: 30 cm, W: 15 cm, H: 9.3 cm

Options	Prod. no.
black	1004933
white	1004934

220-240V ~50/60Hz | 450mA

Total wattage: 18W

Product dimensions:

diameter 20 cm, H: 5 cm

**Options** 

black

white
















Prod. no.

1004935

1004936



34 INDOOR

#### †SLV

#### **BATTEN**

For homogeneous illumination, the BATTEN LED light bar with its wide half beam angle of 150° is ideal. The option of switching between neutral white or warm white light color (3000/4000K) with just one click is new. This makes BATTEN more flexible than ever and, as usual, quick and easy to connect thanks to the supply cable and mains plug.





#### **BATTEN 120**

CW

Material: polycarbonate (PC)

1900/1960lm | 3000/4000K | CRI90 220–240V ~50/60Hz | 220mA Total wattage: 18W Product dimensions: L: 118.6 cm, W: 2.6 cm, H: 3.6 cm









118.6















#### **BATTEN 60**

 $\mathsf{CW}$ 

Material: polycarbonate (PC)

940/980lm | 3000/4000K | CRI90 220-240V ~50/60Hz | 110mA Total wattage: 9W








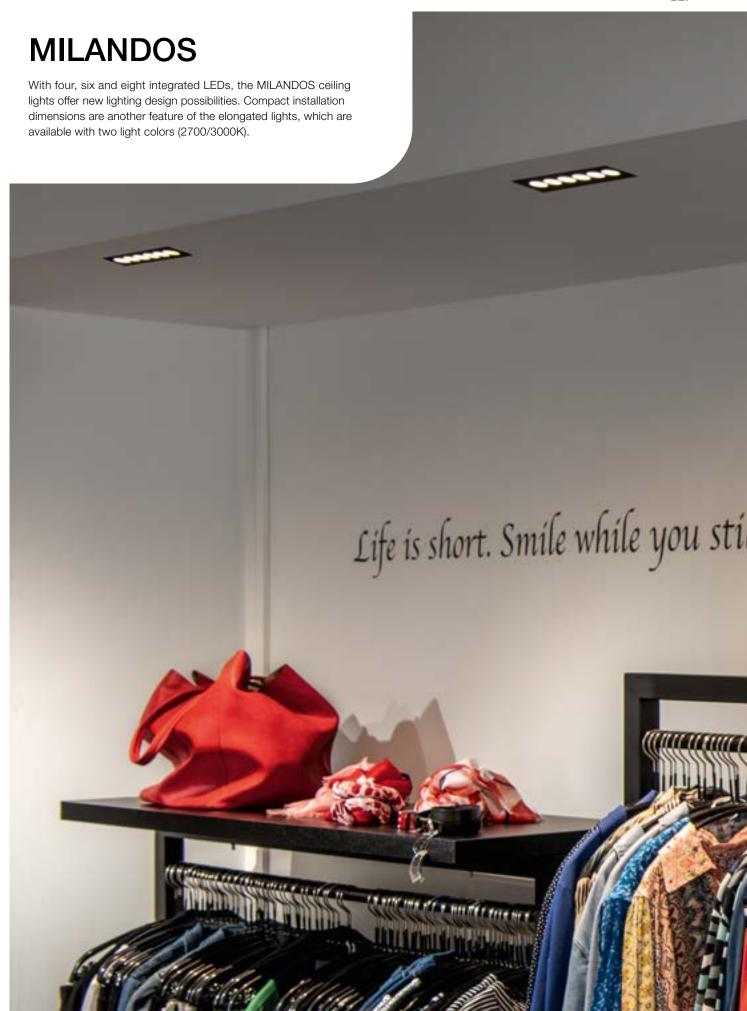


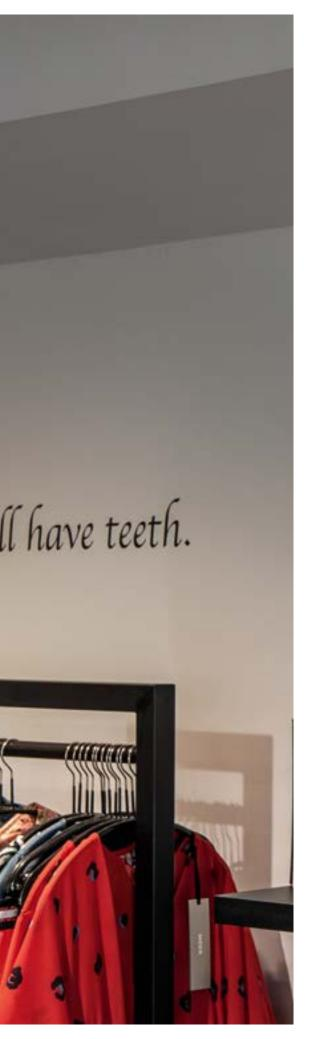






INDOOR \*\*SLV









### **MILANDOS 4**

DL

Material: aluminum/polycarbonate (PC)

510-650lm | 2700-3000K | CRI90

700mA

Power consumption: 8W

Product dimensions: L: 13.6 cm, W: 5.6 cm

#### **Options**

black white







### **MILANDOS 6**

DL

Material: aluminum/polycarbonate (PC)

770-980lm | 2700-3000K | CRI90

700mA

Power consumption: 12W

Product dimensions: L: 19.6 cm, W: 5.6 cm

#### **Options**

black white









### **MILANDOS 8**

DL

Material: aluminum/polycarbonate (PC)

1030-1300lm | 2700-3000K | CRI90

700mA

Power consumption: 16W

Product dimensions: L: 25.6 cm, W: 5.6 cm

### **Options**

black




















You can find matching accessories for the MILANDOS on page 349 of the BIG WHITE® 22 catalogue.

INDOOR \*SLV



# **HORN**

38

With its combination of high-quality light housing and replaceable LED technology, HORN provides efficient lighting that is now also blower door tested. You and your customers can therefore be confident that the downlight will help to create a pleasant room climate and minimalize the loss of energy.





### **HORN**

DL, GU10 Material: aluminum

220-240V ~50/60Hz

Product dimensions: diameter: 7.6 cm

Options	Prod. no.
black	1005435
white	1005436











The downlight complies with the requirements of RT2012; HORN is blower door tested.

# KARPO GOOSE

With its flexible arm, the KARPO GOOSE wall-mounted light can be aligned as desired. This opens up countless possibilities for accent lighting in domestic settings such as living rooms and bedrooms, as well as in hotel rooms, restaurants and cafés. What's more, the light also offers a high color rendering index, dimmability via light switch and, of course, the elegant cylindrical SLV design.







### **KARPO GOOSE**

WL

Material: aluminum/steel

380-420lm | 3000K | CRI90 220-240V ~50/60Hz | 12V Total wattage: 5.8W Product dimensions:

diameter: 9 cm, H: 11.5 cm













### **Options**

black 380lm white 420lm



Prod. no. 1006162 1006161



The light can be dimmed via a switch on the lamp head.





# OUTDOOR



<sup>†</sup>SLV OUTDOOR

# **ESKINA FRAME**

An all-round successful design elegantly packaged in a rectangular aluminum frame: our pioneering ESKINA FRAME free-standing lights now offer even more possibilities: while the 95° swiveling lamp heads provide flexibly adjustable light emission, the new lengths of 125 and 175 cm are simply outstanding.



















42















POLE. DOUBLE Material: aluminum

1100/1200lm | 3000/4000K | CRI80 220-240V ~50/60Hz | 700mA Total wattage: 27W Product dimensions: L: 16.9 cm, W: 12.7 cm, H: 125 cm

Options		Prod. no.
anthracite		1005439









You can find matching accessories for the ESKINA FRAME on pages 514-515 of the BIG WHITE® 22 catalogue.













### **ESKINA FRAME 175**

POLE, DOUBLE Material: aluminum

1100/1200lm | 3000/4000K | CRI>80 220-240V ~50/60Hz | 700mA

Total wattage: 27W Product dimensions:

L: 16.9 cm, W: 12.7 cm, H: 175 cm

Options		Prod. no.
anthracite		1005440

OUTDOOR \*SLV

# **GRAFIT**

When smoked glass optics harmonize with a robust aluminum base, the result is an all-round winner. The lampshades of the GRAFIT free-standing lights are made of satin-finish plastic and create a unique effect that makes the GRAFIT look like it is switched on when it is actually off. A square version with a new height is also available.











### **GRAFIT SENSOR**

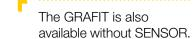
WL, ROUND, E27 Material: aluminum/acrylic

220-240V ~50/60Hz Product dimensions: diameter: 8.8 cm, H: 17 cm

Options Prod. no.

anthracite SENSOR 1006179
anthracite 1006178















You can find matching accessories for the GRAFIT on pages 518-521 and 626-627 of the **BIG WHITE®** 22 catalogue.





### **GRAFIT SENSOR**

WL, SQUARE, E27 Material: aluminum/acrylic

220-240V ~50/60Hz Product dimensions: L: 8.5 cm, W: 8.5 cm, H: 17 cm

Options	Prod. no
anthracite	1006183

**B**W22 | 521




### **GRAFIT 90**

POLE, E27

Material: aluminum/acrylic

220-240V ~50/60Hz Product dimensions: L: 12 cm, W: 12 cm, H: 90 cm

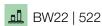
Options Prod. no.
anthracite 1006184



OUTDOOR

# **QUADRULO**

The QUADRULO outdoor lights will impress you with their integrated LED strips that emit an indirect and warm white light. In addition, they are protected from wind and weather thanks to IP55 protection. Whether it is positioned on the ceiling, wall or its mobile stand, QUADRULO has an elegant and straightforward appearance.





### **QUADRULO**

FL

46

Material: aluminum/acrylic

340lm | 3000K | CRI80 100-277V ~50/60Hz | 480mA Total wattage: 7W Product dimensions: L: 14 cm, W: 14 cm, H: 53 cm









































### **QUADRULO**

WL

Material: aluminum/acrylic

270 lm | 3000 K | CRI80 100-277V ~50/60Hz | 350mA

Total wattage: 8W Product dimensions:

W: 12.5 cm, H: 25 cm, D: 13 cm

Options

Prod. no. 1005201

anthracite





















Material: aluminum/acrylic

230 lm | 3000 K | CRI80 100-277V ~50/60Hz | 480mA Total wattage: 7.5W Product dimensions: L: 14 cm, W: 14 cm, H: 13 cm

anthracite

Prod. no. 1005202



















OUTDOOR \*SLV

48













### SITRA S

WL, SINGLE, SQUARE Material: aluminum/glass

580/620 lm | 3000/4000 K | CRI80 220-240V ~50/60Hz | 500mA

Total wattage: 6.2W Product dimensions:

W: 11.8 cm, H: 11 cm, D: 8.4 cm

Options	Prod. no.
anthracite	1005148
white	1005149
rust	1005150















SITRA M

WL, UP/DOWN, SQUARE Material: aluminum/glass

Up/Down: 800/850lm | 3000/4000K | CRI80

220-240V ~50/60Hz | 350mA

Total wattage: 14W Product dimensions:

W: 20 cm, H: 11 cm, D: 8.4 cm

Options	Prod. no.
anthracite	1005151
white	1005153
rust	1005154



















### SITRA L

WL, UP/DOWN, SQUARE Material: aluminum/glass

Up/Down: 1350/1400lm | 3000/4000K | CRI80

220-240V ~50/60Hz | 600mA

Total wattage: 24W Product dimensions:

W: 30 cm, H: 11 cm, D: 8.4 cm

Options	Prod. no.
anthracite	1005155
white	1005156
rust	1005157





















<sup>†</sup>SLV OUTDOOR

# **BOOKAT**

50

Unusual, innovative and an absolute eye-catcher: the BOOKAT wall lamp will impress you with its design, but also with its high-quality light. During installation, the color temperature can be selected between warm white and neutral white via CCT switch. And thanks to its IP65 protection class, BOOKAT can also withstand any wind and weather.









### **BOOKAT**

WL

Material: aluminum

920/990lm | 3000/4000K | CRI80 100-277 V ~50/60 Hz | 700 mA

Total wattage: 15W

Product dimensions: W: 7.5 cm, H: 30 cm, D: 25.5 cm

Options		Prod. no.
anthracite		1005443

























52 OUTDOOR











# **FLOODI**

If you want to illuminate façades, outdoor facilities or particular objects in a targeted way, FLOODI is a must. This attractive floodlight is robust and made of glass and aluminum. It is even protected against splashes of water thanks to its IP65 protection rating, and with a luminous flux of up to 5150 lumens, it is made for professional challenges.







### **FLOODIS**

Material: aluminum/glass

1040lm | 3000K | CRI80 220-240V ~50/60Hz Total wattage: 9.3W

Product dimensions: B: 9.5 cm, H: 16 cm, D: 2.8 cm

















### FLOODI M

Material: aluminum/glass

2980lm | 3000K | CRI80 220-240V ~50/60Hz Total wattage: 30W

Product dimensions: B: 16 cm, H: 22.3 cm, D: 2.8 cm

#### **Options** Prod. no. 1006192 anthracite















### FLOODI L

Material: aluminum/glass

5150lm | 3000K | CRI80 220-240V ~50/60Hz Total wattage: 48W

Product dimensions: B: 20 cm, H: 24.5 cm, D: 2.8 cm

Options	Prod. no
anthracite	1006193

















# **SMALL PLOT**

For an atmospheric effect and orientation lighting, SMALL PLOT is now also available with a diameter of around 7 cm. Together with the matching covers, the module (made of aluminum, stainless steel and plastic) helps to create exciting lighting effects. With its IP67 protection class, the light is also optimally protected.





### **SMALL PLOT**

**MODULES** 

Material: aluminum / 316 stainless steel / polymethylmethacrylate (PMMA)

240lm | 3000K | CRI80

24V DC

Power consumption: 3W

Product dimensions: diameter: 7.1 cm, H: 1.4 cm



















Open cable end

You can find the SMALL PLOT covers in 2-packs and 4-packs on page 727 of the BIG WHITE® 22 catalogue.



## DASAR® FLAT

The DASAR® recessed floor light FLAT is a tough lighting solution. It features a stable and accessible design and can withstand the heaviest loads in size 120 thanks to its robust construction, high-quality stainless steel trim and glass cover in a partial satin finish. Its IP67 protection class and IK08 shock resistance rating mean that it is also optimally protected.







### DASAR® FLAT 120

Material: 304 stainless steel

520lm | 3000/4000K | CRI80 220-240V ~50/60Hz | 350mA Total wattage: 7W

Product dimensions: diameter: 12 cm







stainless steel 3000K

stainless steel 4000K





Prod. no.

1006106 1006107











Round, angular, larger: with its stainless steel trim, clear glass cover and high-quality LED module, the ROCCI recessed floor light provides high-quality outdoor lighting. It is also optimally protected with an IP67 protection class and IK08 shock resistance rating. Thanks to the included recessed fixing kit, the light is additionally quick and easy to install.







### **ROCCI 200**

EL, ROUND/SQUARE Material: steel

1530lm | 3000K | CRI80 100-277V ~50/60Hz | 350mA

Total wattage: 16W Product dimensions:

diameter: 20 cm / L: 20, W: 20 cm

































Prod. no.



# **FENDA**

Mix and match for lighting variety: FENDA is available with a variety of different colored lampshades and elements, in different dimensions and as a ceiling, wall, pendant, table or arched light – for an individual lighting experience that harmonizes with the style of your project.









### **ENOLA**

REFLECTOR 56° Material: polycarbonate (PC)

Sizes:

S | H: 1.85 cm, diameter: 4.5 cm M | H: 4 cm, diameter: 7.5 cm L | H: 6.96 cm, diameter: 11 cm



chrome





### **ENOLA M**

LENS 19°

Material: steel/polycarbonate (PC)

H: 3.8 cm, diameter: 7.5 cm

Options	Prod. no.
black/chrome	1005205





### **ENOLA M**

LINE ASYMMETRICAL

Material: steel/polycarbonate (PC)

H: 3 cm, diameter: 7.5 cm

Options	Prod. no.
■ black/chrome	1005206





# **ENOLA**

When it comes to purism, the lights in the ENOLA series make no compromises. They are extremely versatile in their range of applications. Thanks to the lenses and reflectors that can be combined for several light emissions, even more is now possible: use the 56° half beam angle for more uniform illumination, the 19° angle for a narrow light cone or the lens with an asymmetrical beam pattern.


58 \*SLV

# NEW

NUMINOS® GIMBLE XS-XL DL	10 - 11
NUMINOS® ZOOM M 3-PHASE	14 - 15
WORKLIGHT FL	18 - 19
WORKLIGHT TL	18 - 19
<b>WORKLIGHT</b> PD, DALI	20 - 21
ONE LINEAR 100 PD, PHASE, UP/DOWN	22 - 23
ONE LINEAR 140 PD, PHASE, UP/DOWN	22 - 23
PARA CONE GL PD, GU10	26 - 27
PARA CONE GL 3-PHASE, GU10	28 - 29
PARA CONE GL SINGLE-PHASE, GU10	28 - 29
SIGHT TRACK 3-PHASE, DALI	30 - 30
SIGHT TRACK 3-PHASE	31 - 31
PANEL TRACK SINGLE-PHASE, SQUARE	32 - 33
PANEL TRACK SINGLE-PHASE, ROUND	32 - 33
BATTEN 120 CW	34 - 34
BATTEN 60 CW	35 - 35
MILANDOS 4 + 6 + 8 DL	36 - 36
ESKINA FRAME 125 POLE, DOUBLE	42 - 42
ESKINA FRAME 175 POLE, DOUBLE	43 - 43
<b>GRAFIT SENSOR</b> WL,ROUND, E27	44 - 44
<b>GRAFIT</b> WL, ROUND, E27	44 - 44
GRAFIT POLE, ROUND, E27	44 - 44
<b>GRAFIT SENSOR</b> WL, SQUARE, E27	45 - 45
<b>GRAFIT 90</b> POLE, E27	45 - 45
QUADRULO FL	46 - 46
QUADRULO WL	47 - 47
<b>QUADRULO</b> CL	47 - 47
SITRA S WL, SINGLE, SQUARE	48 - 49
SITRA M + L WL, UP/DOWN, SQUARE	48 - 49
BOOKAT WL	50 - 51
FLOODI S-L SP	52 - 53
SMALL PLOT MODULE	54 - 54
SMALL PLOT COVER 2-PACK + 4-PACK	54 - 54
DASAR® FLAT 120 EL	55 - 55
ROCCI 200 EL, ROUND/SQUARE	55 - 55
<b>ENOLA</b> REFLECTOR 56°	57 - 57
ENOLA LENS 19°	57 - 57
ENOLA M ASYMMETRICAL LENS	57 - 57

# **NEW VARIANT**

NUMINOS® XS DL	08 - 08
NUMINOS® MOVE XS + S DL	09 - 09
NUMINOS® XL PD	12 - 12
NUMINOS® XL 3-PHASE	12 - 12
NUMINOS® XL CL	13 - 13
NUMINOS® XL CL	13 - 13
ONE DOUBLE PD, PHASE, UP/DOWN	24 - 24
ONE 60 PD, PHASE, UP/DOWN	25 - 25
HORN DL, GU10	38 - 38
FENDA ROUND	56 - 56





#### PRODUCT CHARACTERISTICS

Information on whether light sources and control units can be replaced by end users or qualified individuals without causing permanent damage to the lights



- · Lightbulb can be replaced by a qualified person
- · LED can be replaced by a qualified person
- · Control unit can be replaced by a qualified person



- · Lightbulb can be replaced by the end user
- · LED can be replaced by the end user
- · Control unit can be replaced by the end user



· Lightbulb cannot be replaced · Control unit cannot be replaced







#### Dimmable with...

- · C = leading-edge phase dimmer
- · Dali = Dali busbar system
- Switch = switch/button or touch control on the light





#### Rotating and pivoting capacity in degrees:

- Rotation range
- · Pivot range







Describes the beam angle in degrees. The smaller the angle, the more concentrated the light will be.



Pendant cable length in cm





Power cable length in cm

Feed-in length in cm (with open cable ends)



Lumen maintenance

Describes the amount by which the luminous flux of an LED decreases during a specified period.



UGR = Unified Glare Rating

The lower the UGR value, the lower the psychological glare.

#### SAFETY DETAILS







### Protection categories

- · Protection category I/protective conductor
- Protection class II/protection through double or strengthened insulation
- · Protection category III/protection through low voltage



The IK degree of shock resistance is a measure of the resistance of the housing of electrical equipment to mechanical stress, especially impact stress..

#### SPECIAL SYMBOLS

**NEW** 

Indicates products that have been added to the catalogue for the first time

**NEW VARIANT** 

Indicates new versions of existing products

New color variant

· New product variant



Indicates products

· with integrated LEDs with lamp socket



Connected lighting

Indicates smart products that use the following protocols: DALI



Indicates lights with motion sensors (infrared)



Using the integrated CCT switch, the light colour can be switched between 3000K and 4000K during installation.



Indicates products that can be combined

### **BROCHURE SYMBOLS**

<b>₩</b> ³	Product details
<b>+</b>	Recommended accessories
4	Tip
	Indicates the category NUMINOS®

Indicates the category INDOOR

0 Indicates the category ACCESSORIES





A+



Size indications for NUMINOS® XS - XL

Indicates the category OUTDOOR

### APPLICATION AREA · ASSEMBLY



#### IP protection class

Indicates the suitability of electrical equipment for different environmental conditions.



Through-wiring possible

#### SPECIFIC DETAILS - RECESSED LIGHTS



Weight-bearin capacity of the product up to specified value in tonnes. Measurements based on concrete installation.



**EXPERIENCE LIGHT** 

### SLV GmbH

Daimlerstrasse 21-23 52531 Uebach-Palenberg Germany

T +49 2451 4833-355 F +49 2451 4833-179

export@slv.de slv.com





Innovative use of combined heat and power technology when printing this product reduced CO<sub>2</sub> emissions by up to 52% in comparison to conventional methods in Germany.